ICS-G7526A/G7528A/G7826A/G7828A Series

-24G+2 10GbE/24G+4 10GbE-port Layer 2/Layer 3 full Gigabit managed Ethernet switches



- > 24 Gigabit Ethernet ports plus up to 4 10G Ethernet ports
- > Up to 28 optical fiber connections (SFP slots)
- > Fanless, -10 to 60°C operating temperature range
- > Turbo Ring and Turbo Chain (recovery time < 50 ms @ 250 switches), RSTP/STP, and MSTP for network redundancy
- > Isolated redundant power inputs with universal 110/220 VAC power supply range
- > Supports MXstudio for easy, visualized industrial network management
- > V-ON™ ensures millisecond-level multicast data and video network recovery

: Introduction

Process automation and transportation automation applications combine data, voice, and video, and consequently require high performance and high reliability. The ICS-G7526A/G7528A/G7826A/ G7828A series full Gigabit backbone switches are equipped with 24 Gigabit Ethernet ports plus up to 4 10 Gigabit Ethernet ports, and the ICS-G7826A/G7828A support Layer 3 routing functionality to facilitate the deployment of applications across networks, making them ideal

Features and Benefits

- Layer 3 switching functionality to move data and information across networks (ICS-G7800A series)
- Command line interface (CLI) for quickly configuring major managed functions
- · Supports advanced VLAN capability with Q-in-Q tagging
- Software based IEEE 1588 PTPv2 (Precision Time Protocol) for time synchronization of networks
- · DHCP Option 82 for IP address assignment with different policies
- Supports EtherNet/IP, Modbus/TCP, and PROFINET protocols for device management and monitoring
- Redundant Gigabit Turbo Ring and Turbo Chain (recovery time < 50 ms @ 250 switches), RSTP/STP, and MSTP for network redundancy
- IGMP snooping and GMRP for filtering multicast traffic
- IEEE 802.1Q VLAN and GVRP protocol to ease network planning

for large scale industrial networks. The ICS-G7526A/G7528A/G7826A/ G7828A's full Gigabit capability increases bandwidth to provide high performance and the ability to quickly transfer large amounts of video, voice, and data across a network. The switches support the Turbo Ring, Turbo Chain, and RSTP/STP redundancy protocols, and are fanless and come with an isolated redundant power supply to increase system reliability and the availability of your network backbone.

EN 50121 (FFC

- QoS (IEEE 802.1p/1Q and TOS/DiffServ) to increase determinism
- Port Trunking for optimum bandwidth utilization
- TACACS+, SNMPv3, IEEE 802.1X, HTTPS, and SSH to enhance network security
- Access control lists (ACL) increase the flexibility and security of network management (ICS-G7800A series)
- SNMPv1/v2c/v3 for different levels of network management
- · RMON for efficient network monitoring and proactive capability
- · Bandwidth management prevents unpredictable network status
- Lock port function for blocking unauthorized access based on MAC address
- Port mirroring for online debugging
- Automatic warning by exception through e-mail, relay output
- Digital inputs for integrating sensors and alarms with IP networks
- Redundant, dual AC power inputs

: Specifications

Technology

Standards: IEEE 802.3 for 10BaseT IEEE 802.3u for 100BaseT(X) and 100BaseFX IEEE 802.3u for 1000BaseT(X) IEEE 802.3z for 1000BaseSX/LX/LHX/ZX IEEE 802.3a for 10 Gigabit Ethernet IEEE 802.3x for Flow Control IEEE 802.1D-2004 for Spanning Tree Protocol IEEE 802.1w for Rapid Spanning Tree Protocol IEEE 802.1s for Multiple Spanning Tree Protocol IEEE 802.1Q for VLAN Tagging IEEE 802.1p for Class of Service IEEE 802.1X for Authentication IEEE 802.3ad for Port Trunk with LACP

Software Features

Management: IPv4/IPv6*, SNMP v1/v2c/v3, LLDP, Port Mirror, DDM, RMON, DHCP Server/Client, DHCP Option 66/67/82, BootP, TFTP, SMTP, RARP, Telnet, Syslog, SNMP Inform, Flow Control, Back Pressure Flow Control

*IPv6 only applies to ICS-G7500A series products.

Filter: 802.1Q VLAN, Q-in-Q VLAN, GVRP, IGMP v1/v2/v3, GMRP **Redundancy Protocols:** STP, RSTP, MSTP, Turbo Ring v1/v2, Turbo Chain, Link Aggregation

Security: RADIUS, TACACS+, SSL, SSH, Broadcast Storm Protection, Port Lock, Access Control Lists (ICS-G7800A series only)

Unicast Routing: Static Routing, RIPV1/V2, OSPF (ICS-G7800A series) Multicast Routing: DVMRP, PIM-DM, PIM-SM, PIM-SSM (ICS-G7800A series)

Time Management: SNTP, NTP Server/Client, IEEE 1588v2 PTP (software-based)

Industrial Protocols: EtherNet/IP, Modbus/TCP, PROFINET MIB: MIB-II, Ethernet-like MIB, P-BRIDGE MIB, Q-BRIDGE MIB, Bridge MIB, RSTP MIB, RMON MIB Groups 1, 2, 3, 9 Routing Redundancy: VRRP (ICS-G7800A series)

Switch Properties

Priority Queues: 8 Max. Number of VLANs: 256 VLAN ID Range: VID 1 to 4094 IGMP Groups: 4096 MAC Table Size: 16 K Packet Buffer Size: 12 Mbit DRAM Size: 128 MB Flash Size: 16 MB Jumbo Frame Size: 9.6 KB

Interface

Gigabit Ethernet: 10/100/1000BaseT(X) or 100/1000BaseSFP slot 10 Gigabit Ethernet: 10GbE SFP+ slot Console Port: USB-serial console (Type B connector)

Storage Port: USB storage (Type A connector for ABC-02-USB) Alarm Contact: 1 relay output with current carrying capacity of 2 A @ 30 VDC

Digital Inputs: 1 input with the same ground, but electrically isolated from the electronics.

• +13 to +30 V for state "1"

• -30 to +1 V for state "0"

Max. input current: 8 mA

Power Requirements

Input Voltage: 110 to 220 VAC Operating Voltage: 85 to 264 VAC Input Current: ICS-G7526A/G7826A: Max. 0.83/0.47 A @ 110/220 VAC

ICS-G7528A/G7828A: Max. 0.99/0.65 A @ 110/220 VAC Overload Current Protection: Present Reverse Polarity Protection: Present

Physical Characteristics

IP Rating: IP30 protection Dimensions: 440 x 44 x 386.9 mm (17.32 x 1.73 x 15.23 in) Weight:

ICS-G7526A/G7826A: 5.3 kg (11.69 lb) ICS-G7528A/G7828A: 5.5 kg (12.14 lb) Installation: 19-inch rack mounting

Environmental Limits

Operating Temperature: -10 to 60°C (14 to 140°F) Storage Temperature: -40 to 85°C (-40 to 185°F) Ambient Relative Humidity: 5 to 95% (non-condensing)

Standards and Certifications

Safety: UL 60950-1, EN 60950-1 EMC: EN 55032/24 EMI: CISPR 32, FCC Part 15B Class A EMS:

IEC 61000-4-2 ESD: Contact: 4 kV; Air: 8 kV IEC 61000-4-3 RS: 80 MHz to 1 GHz: 10 V/m IEC 61000-4-4 EFT: Power: 2 kV; Signal: 1 kV IEC 61000-4-5 Surge: Power: 2 kV; Signal: 1 kV IEC 61000-4-6 CS: Signal: 10 V IEC 61000-4-8 **Rail Traffic:** EN 50121-4 **Shock:** IEC 60068-2-32 **Vibration:** IEC 60068-2-6 Note: Please check Moxa's website for the most up-to-date certification status.

MTBF (mean time between failures)

Time: ICS-G7526A: 419,734 hrs ICS-G7528A: 403,574 hrs ICS-G7826A: 428,165 hrs ICS-G7828A: 411,819 hrs Standard: Telcordia (Bellcore), GB

Warranty

Warranty Period: 5 years Details: See www.moxa.com/warranty Dimensions Unit: mm (inch) **-**• 🛛 🔂 Rear View 377.4 (14.86) 386.9 450.7 (17.74) 462.6 (18.21) 480 (18.90) 440 (17.32) 44 (1.73) Top View Front View Side View

: Ordering Information

Available Models		Power Supply				
Standard Temperature		10 Gigabit Ethernet	lsolated Power Supply 1	lsolated Power Supply 2		
(-10 to 60°C)	10/100/1000BaseT(X)	100/1000BaseSFP*	Combo Port, 10/100/1000BaseT(X) or 100/1000BaseSFP*	10GbE SFP+*	HV: 85 to 264 VAC	HV: 85 to 264 VAC
ICS-G7526A/G7528A Series Layer 2 Switches						
ICS-G7526A-4GTXSFP-2XG-HV-HV	20	-	4	2	1	1
ICS-G7526A-8GSFP-4GTXSFP-2XG-HV-HV	12	8	4	2	1	1
ICS-G7526A-20GSFP-4GTXSFP-2XG-HV-HV	-	20	4	2	1	1
ICS-G7528A-4GTXSFP-4XG-HV-HV	20	-	4	4	1	1
ICS-G7528A-8GSFP-4GTXSFP-4XG-HV-HV	12	8	4	4	1	1
ICS-G7528A-20GSFP-4GTXSFP-4XG-HV-HV	-	20	4	4	1	1
ICS-G7826A/G7828A Series Layer 3 Switches						
ICS-G7826A-4GTXSFP-2XG-HV-HV	20	-	4	2	1	1
ICS-G7826A-8GSFP-4GTXSFP-2XG-HV-HV	12	8	4	2	1	1
ICS-G7826A-20GSFP-4GTXSFP-2XG-HV-HV	-	20	4	2	1	1
ICS-G7828A-4GTXSFP-4XG-HV-HV	20	-	4	4	1	1
ICS-G7828A-8GSFP-4GTXSFP-4XG-HV-HV	12	8	4	4	1	1
ICS-G7828A-20GSFP-4GTXSFP-4XG-HV-HV	-	20	4	4	1	1

Note: The ICS-G7526A/G7528A/G7826A/G7828A series supports 10GbE SFP+ and 100/1000BaseSFP slots. See the SFP-10G, SFP-1G, SFP-1G Copper, and SFP-1FE datasheets for SFP module product information.

Optional Accessories (can be purchased separately)

MXview: Moxa industrial network management software with 50, 100, 250, 500, 1000, or 2000 nodes

EDS-SNMP OPC Server Pro: OPC server software that works with all SNMP devices ABC-02-USB: Configuration backup and restoration tool for managed Ethernet switches, 0 to 60°C

operating temperature

Power Cords: See Appendix A for details

Package Checklist -

- ICS-G7526A, ICS-G7528A, ICS-G7826A, or ICS-G7828A switch
- USB cable (Type A male to Type B male)
- 2 power cords (US type x 1, EU type x 1)
- Protective caps for unused ports
- 2 rackmount ears
- Documentation and software CD
- Hardware installation guide (printed)
- Warranty card

SFP-10G Series

- 1-port 10 Gigabit Ethernet SFP+ modules



- > Digital Diagnostic Monitor Function
- > Compliant with IEEE 802.3ae
- > SFF-8432 SFP+ MSA compliant
- > Hot pluggable LC duplex connector
- > Class 1 Laser International Safety Standard IEC 825 compliant
- > RoHS compliant



: Specifications

Interface

Connectors: Duplex LC Connector 10G Ethernet Ports: 1

Optical Fiber

		10G Ethernet SFP				
		SFP	-SR	SFP-LR	SFP-ER	
Transceiver Type		Multi-Mode		Single-Mode	Single-Mode	
Fiber Cable Type		OM1	OM3	G.652	G.652	
Typical Distance		33 m	300 m	10 km	40 km	
	Typical (nm)	850		1310	1550	
Wave- length	TX Range (nm)	840 to 860		1260 to 1355	1530 to 1565	
longth	RX Range (nm)	840 to 860		1260 to 1600	1260 to 1600	
	TX Range (dBm)	-1 to -5		-8.2 to +0.5	-1 to +2	
Optical	Max. Rx (dBm)	+0.5		+0.5 +0.5		
Power	Link Budget (dB)	8.3		7.4	15	
	Dispersion Penalty (dB)	3.9		3.2	3	

Note: When connecting the SFP-ER, we recommend using an attenuator to prevent damaged caused by excessive optical power.

Typical Distance: To reach the typical distance of specified fiber transceiver, please refer to formula: Link budget(dB) > dispersion penalty(dB) + total link loss(dB).

Power Requirements

Power Consumption: Max. 1.5 W

Crdering Information

Available Models

 \bigcirc

SFP-10GSRLC: SFP+ module with 1 10GBase-SR port for 33 m transmission, LC connector, 0 to 60°C operating temperature

SFP-10GLRLC: SFP+ module with 1 10GBase-LR port for 10 km transmission, LC connector, 0 to 60°C operating temperature

SFP-10GERLC: SFP+ module with 1 10GBase-ER port for 40 km transmission, LC connector, 0 to 60°C operating temperature

Environmental Limits

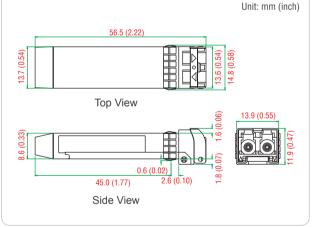
Operating Temperature: 0 to 60°C (32 to 176°F) Note: When the SFP-10GERLC is used with the ICS-G7750A/G7752A/G7850A/ G7852A series, the operating temperature is 0 to 55°C (32 to 131°F). **Storage Temperature:** -40 to 85°C (-40 to 185°F) **Ambient Relative Humidity:** 5 to 95% (non-condensing)

Standards and Certifications

Safety: CE, FCC, TÜV, UL 60950-1

Warranty Warranty Period: 5 years Details: See www.moxa.com/warranty

Dimensions



Package Checklist

- SFP-10G module
- Warranty card

SFP-1G Series

1-port Gigabit Ethernet SFP modules



- > Digital Diagnostic Monitor Function
- > -40 to 85°C operating temperature range (T models)
- > IEEE 802.3z compliant
- > Differential LVPECL inputs and outputs
- > TTL signal detect indicator
- > Hot pluggable LC duplex connector
- > Class 1 laser product, complies with EN 60825-1



: Specifications

Interface

Ethernet Ports: 1

Connectors: Duplex LC Connector or Simplex LC Connector (WDM-type only)

Optical Fiber

		Gigabit Ethernet SFP									
		SFF	P-SX	SFP	-LSX	SFP-LX	SFP-LH	SFP-LHX	SFP-ZX	SFP-EZX	SFP-EZX-120
Transceiver Type		Multi	Mode	Multi-	Mode	Single-Mode	Single-Mode	Single-Mode	Single-Mode	Single-Mode	Single-Mode
Fiber Cable Type		OM1	OM2	OM2	OM1	G.652	G.652	G.652	G.652	G.652	G.652
Typical Di	istance	300 m	550 m	1 km	2 km	10 km	30 km	40 km	80 km	110 km	120 km
	Typical (nm)	8	50	13	10	1310	1310	1310	1550	1550	1550
Wave- length	TX Range (nm)	830 to 860		1270 t	o 1355	1280 to 1355	1280 to 1355	1280 to 1340	1530 to 1570	1530 to 1570	1530 to 1570
	RX Range (nm)	770 to 860		1260 t	o 1610	1260 to 1610	1100 to 1600				
	TX Range (dBm)	-4 to	-9.5	-1 t	0 -9	-3 to -9	-3 to -8	+3 to -4	+5 to 0	+5 to 0	+3 to -2
Optical Power	RX Range (dBm)	0 to -18		-1 t	o -19	-3 to -21	-3 to -23	-1 to -24	-1 to -24	-9 to -30	-8 to -33
	Link Budget (dB)	8	.5	1	0	12	15	20	24	30	31
	Dispersion Penalty (dB)	4.3	3.6	5	5	1	1	1	1	1	2

Note: When connecting the SFP-LHX, ZX, EZX, or EZX-120, we recommened using an attenuator to prevent the transceiver from being damaged by excessive optical power.

		WDM Gigabit Ethernet SFP						
		SFP-10A	SFP-10B	SFP-20A	SFP-20B	SFP-40A	SFP-40B	
Transceiver Type		Single-Mode		Single-Mode		Single-Mode		
Fiber Cab	Fiber Cable Type G.652		652	G.652		G.652		
Typical Distance		10 km		20 km		40 km		
	Typical (nm)	TX 1310, RX 1550	TX 1550, RX 1310	TX 1310, RX 1550	TX 1550, RX 1310	TX 1310, RX 1550	TX 1550, RX 1310	
Wave- length	TX Range (nm)	1270 to 1355	1530 to 1570	1270 to 1355	1530 to 1570	1290 to 1330	1530 to 1570	
longth	RX Range (nm)	1480 to 1580	1260 to 1360	1480 to 1580	1260 to 1360	1480 to 1580	1260 to 1360	
	TX Range (dBm)	-3 to -9		-2 to -8		+2 to -3		
Optical	RX Range (dBm)	-3 to -21		-2 to -23		-1 to -23		
Power	Link Budget (dB)	12		15		20		
	Dispersion Penalty (dB)	:	2	3		1		

Note: WDM-type SFP modules must be used in pairs (e.g., SFP-1G10ALC and SFP-1G10BLC) Note: When connecting the SFP-40A and 40B, we recommend using an attenuator to prevent damage caused by excessive optical power.

Typical Distance: To reach the typical distance of specified fiber transceiver, please refer to formula: Link budget(dB) > dispersion penalty(dB) + total link loss(dB).

Power Requirements

Power Consumption: Max. 1 W

Environmental Limits

Operating Temperature: Standard Models: 0 to 60°C (32 to 140°F) Wide Temp. Models: -40 to 85°C (-40 to 185°F) Storage Temperature: -40 to 85°C (-40 to 185°F) Ambient Relative Humidity: 5 to 95% (non-condensing)

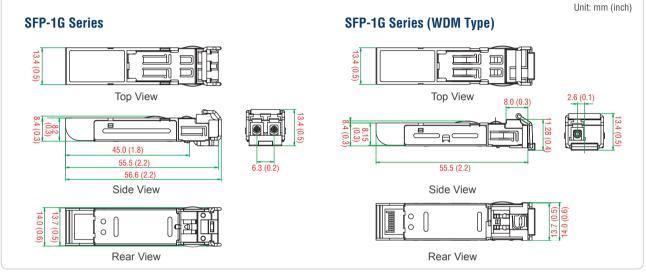
Standards and Certifications

Safety: CE, FCC, TÜV (EN 60825), UL 60950-1 Marine: DNV, GL

Dimensions



Warranty Period: 5 years Details: See www.moxa.com/warranty



Crdering Information

	Gigabit Ethernet SF	WDM Gigabit Ethernet SFP Models					
Standard Temperature Models (0 to 60°C)	Wide Temperature Models (-40 to 85°C)	Transeiver Type	Typical Distance	Standard Temperature (O to 60°C)	Wide Temperature (-40 to 85°C)	Transeiver Type	Typical Distance
SFP-1GSXLC	SFP-1GSXLC-T*	Multi-Mode	300/550 m	SFP-1G10ALC	SFP-1G10ALC-T	Single-Mode	10 km
SFP-1GLSXLC	SFP-1GLSXLC-T	Multi-Mode	1/2 km	SFP-1G10BLC	SFP-1G10BLC-T	Single-Mode	10 km
SFP-1GLXLC	SFP-1GLXLC-T	Single-Mode	10 km	SFP-1G20ALC	SFP-1G20ALC-T	Single-Mode	20 km
SFP-1GLHLC	SFP-1GLHLC-T	Single-Mode	30 km	SFP-1G20BLC	SFP-1G20BLC-T	Single-Mode	20 km
SFP-1GLHXLC	SFP-1GLHXLC-T	Single-Mode	40 km	SFP-1G40ALC	SFP-1G40ALC-T	Single-Mode	40 km
SFP-1GZXLC	SFP-1GZXLC-T	Single-Mode	80 km	SFP-1G40BLC	SFP-1G40BLC-T	Single-Mode	40 km
SFP-1GEZXLC	-	Single-Mode	110 km	-	-	-	_
SFP-1GEZXLC-120	-	Single-Mode	120 km	-	-	-	-

*SFP-1GSXLC-T: -20 to 75°C operating temperature

Package Checklist -

- SFP-1G module
- Warranty card

SFP-1G Copper Series

- 1-port Gigabit Ethernet copper SFP modules



- > Compliant with IEEE 802.3,2002
- > Fixed 1000 BASE-T speed
- > Hot pluggable RJ45 connector
- > TTL signal detection (RX los)
- > RoHS compliant and lead free



: Specifications

Interface

Connectors: RJ45 The port can not be used for Turbo Ring v1, Turbo Ring v2, and Turbo Chain. **Gigabit Ethernet Ports:** 1

Power Requirements

Power Consumption: Max. 1.2 W

Environmental Limits

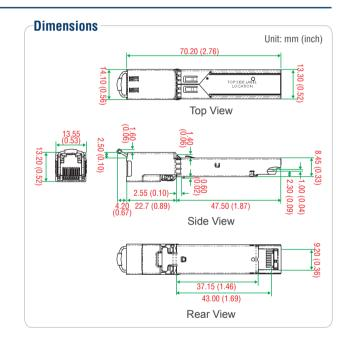
Operating Temperature: -40 to 75°C (-40 to 167°F) Storage Temperature: -40 to 85°C (-40 to 185°F) Ambient Relative Humidity: 5 to 95% (non-condensing)

Standards and Certifications

Safety: CE, FCC, TÜV, UL 60950-1 Marine: DNV, GL

Warranty

Warranty Period: 5 years Details: See www.moxa.com/warranty



: Ordering Information

Available Models

SFP-1GTXRJ45-T: SFP module with fixed 1000BaseT port, RJ45 connector, -40 to 75°C operating temperature

Package Checklist

- SFP-1G copper module
- Warranty card

SFP-1FE Series

- 1-port Fast Ethernet SFP modules



- > Digital Diagnostic Monitor Function
- > IEEE 802.3u compliant
- > Differential PECL inputs and outputs
- > TTL signal detect indicator
- > Hot pluggable LC duplex connector
- > Class 1 laser product; complies with EN 60825-1



: Specifications

Interface

Ethernet Ports: 1 Connectors: Duplex LC Connector Optical Fiber

		Fast Ethernet SFP					
		SFI	P-M	SFP-S	SFP-L		
Transceive	er Type	Multi-Mode		Single-Mode			
Fiber Cable Type		OM1/0M2	62.5/125, 50/125 μm	G.652	G.652		
		UIVI 1/UIVIZ	800 MHz*km	0.052	0.052		
Typical Distance		2 km	4 km	40 km	80 km		
	Typical (nm)	1310		1310	1550		
Wave- length	TX Range (nm)	1280 t	o 1340	1280 to 1340	1530 to 1570		
	RX Range (nm)	1100 t	o 1650	1100 to 1600	1100 to 1600		
	TX Range (dBm)		-18	0 to -5	0 to -5		
	RX Range (dBm)		-32	-3 to -34	-3 to -34		
Optical Power	Link Budget (dB)	14		29	29		
	Dispersion Penalty (dB)	2	3	1	1		

Note: When connecting the SFP-S or L, we recommend using an attenuator to prevent damage caused by excessive optical power.

Power Requirements Power Consumption: Max. 1 W Environmental Limits

: Ordering Information

Operating Temperature: -40 to 85°C (-40 to 185°F) Storage Temperature: -40 to 85°C (-40 to 185°F) Ambient Relative Humidity: 5 to 95% (non-condensing)

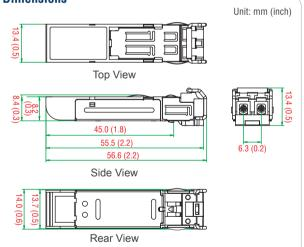
Standards and Certifications

Safety: CE, FCC, TÜV, UL 60950-1 Marine: DNV, GL

Warranty

Warranty Period: 5 years Details: See www.moxa.com/warranty





Port Interface						
100BaseFX, Multi-Mode,	100BaseFX, Single-Mode,	100BaseFX, Single-Mode,				
LC Connector, 4 km	LC Connector, 40 km	LC Connector, 80 km				
1	-	-				
-	1	-				
-	-	1				
	LC Connector, 4 km 1 –	100BaseFX, Multi-Mode, 100BaseFX, Single-Mode, LC Connector, 4 km LC Connector, 40 km 1 - - 1				

SFP-1FE module

Warranty card

Warranty cord