EDR-G902 Series

Industrial VPN secure routers, 1 WAN, firewall/NAT, 10 VPN tunnels



- > VPN security with IPSec (Server & Client Mode), L2TP and PPTP
- > Firewall/NAT/VPN/Router all-in-one
- > High performance Gigabit copper/fiber combo port
- > Firewall with Quick Automation Profile for Fieldbus protocols
- > Network address translation (N-to-1, 1-to-1, and port forwarding)
- > Intelligent PolicyCheck and SettingCheck tools
- > -40 to 75°C operating temperature range (T model)
- > NERC CIP compliance







: Introduction

The EDR-G902 series is a high performance, industrial VPN server with firewall/NAT all-in-one secure router. It is designed for Ethernet security applications in sensitive remote control or monitoring networks, and provides an Electronic Security Perimeter for the protection of critical cyber assets such as pumping stations, DCS, PLC systems on oil rigs, and water treatment systems. The EDS-G902 series includes the following cyber security features:

• Virtual Private Networking (VPN): VPNs are designed to provide users with secure communication links when accessing a private network from the public Internet. Uses IPSec (IP Security) server or client mode for encryption and authentication of all IP packets at the network layer to ensure confidentiality and sender authentication.

 Firewall: Controls network traffic between different trust zones. Network Address Translation (NAT), which shields the internal LAN from unauthorized activity from outside hosts, is included.

The EDR-G902's Quick Automation Profile function supports most common Fieldbus protocols, including EtherCAT, EtherNet/IP, FOUNDATION Fieldbus, Modbus/TCP, and PROFINET, Users can easily create a secure Ethernet Fieldbus network from a user-friendly web UI with a single click operation. In addition, wide temperature models are available that operate reliably in hazardous, -40 to 75°C environments.

: Specifications

Technology

Standards:

IEEE 802.3 for 10BaseT

IEEE 802.3u for 100BaseT(X) and 100BaseFX

IEEE 802.3ab for 1000BaseT(X) IEEE 802.3z for 1000BaseX

Protocols: SNMPv1/v2c/v3, DHCP Server/Client, TFTP, NTP, HTTP, HTTPS, Telnet, SSH, Syslog, SMTP, LLDP, PPPoE, PPTP, Dynamic

DNS, QoS (Quality of Service), VRRP Routing: Static routing, RIP V1/V2

Flow Control: IEEE 802.3x flow control, back pressure flow control

Interface

WAN: 1 RJ45/fiber combo port

LAN: 1 RJ45 port

RJ45 Ports: 10/100/1000BaseT(X) auto negotiation speed

Fiber Ports: 100/1000BaseSFP slot

LED Indicators: PWR1, PWR2, FAULT, 10/100/1000M

Alarm Contact: One relay output with current carrying capacity of 1 A

@ 24 VDC

Digital Inputs: 1 input

• +13 to +30 V for state "1"

• -30 to +3 V for state "0"

• Max. input current: 8 mA

Security Function

Firewall:

Stateful inspection

• Filter: IP and MAC address, ports, protocol

· Bridge mode firewall

Quick Automation Profile: EtherCAT, EtherNet/IP, FOUNDATION Fieldbus, LonWorks, Modbus/TCP, PROFINET, IEC 60870-104, DNP, FTP, SSH, Telnet, HTTP, IPSec, L2TP, PPTP, RADIUS

NAT: N-to-1, 1-to-1, and port forwarding

VPN: IPSec, L2TP, PPTP Encryption: DES, 3DES, AES

Authentication: Pre-shared key (PSK), X.509v3 certificates, MD5, SHA

Data Throughput: 300 Mbps (large packets) VPN Throughput: 60 Mbps (AES-256, SHA-256)

Power Requirements

Input Voltage: 12/24/48 VDC (9.6 to 60 VDC), redundant dual inputs

Input Current: 0.53 A @ 24 V

Overload Current Protection: Present Connection: Removable terminal block Reverse Polarity Protection: Present

Physical Characteristics
Housing: Metal, IP 30 protection

Dimensions: 51 x 152 x 131.1 mm (2.01 x 5.98 x 5.16 in)

Weight: 1250 g

Installation: DIN-Rail mounting, wall mounting (with optional kit)

Environmental Limits
Operating Temperature:

Standard Models: 0 to 60°C (32 to 140°F)
Wide Temp. Models: -40 to 75°C (-40 to 167°F)
Storage Temperature: -40 to 85°C (-40 to 185°F)
Ambient Relative Humidity: 5 to 95 % (non-condensing)

Standards and Certifications Safety: UL 60950-1, UL 508 (pending)

EMI: FCC Part 15 Subpart B Class A, EN 55022 Class A

EMS:

EN 61000-4-2 (ESD) Level 3, EN 61000-4-3 (RS) Level 3, EN 61000-4-4 (EFT) Level 3, EN 61000-4-5 (Surge) Level 3,

EN 61000-4-6 (CS) Level 3

Marine: DNV (Pending), GL (Pending)

Shock: IEC 60068-2-27 **Freefall**: IEC 60068-2-32 **Vibration**: IEC 60068-2-6

Note: Please check Moxa's website for the most up-to-date certification status.

MTBF (mean time between failures)

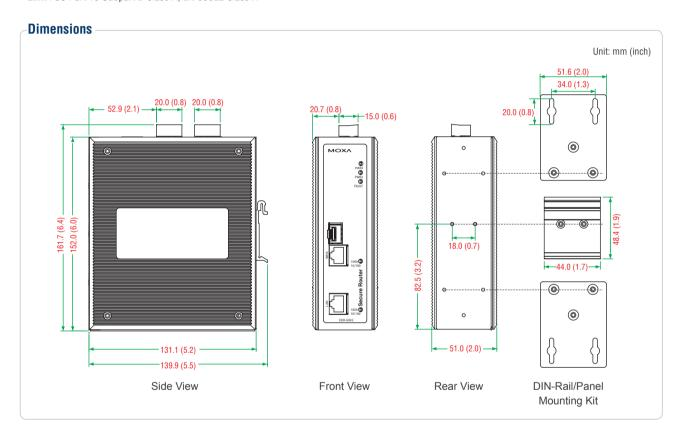
Time: 530.000 hrs

Database: Telcordia (Bellcore), GB

Warranty

Warranty Period: 5 years

Details: See www.moxa.com/warranty



: Ordering Information

Available Models

EDR-G902: Industrial VPN secure routers with 1 WAN, Firewall/NAT, 10 VPN tunnels, 0 to 60°C operating temperature

EDR-G902-T: Industrial VPN secure routers with 1 WAN, Firewall/NAT, 10 VPN tunnels, -40 to 75°C operating temperature

Note: The EDR-G902 series secure routers support 100/1000BaseSFP slots. See pages 1-82 and 1-84 for information about SFP-1G/1FE series Gigabit/Fast Ethernet SFP modules.

Optional Accessories (can be purchased separately)

DR-4524/75-24/120-24: 45/75/120 W DIN-Rail 24 VDC power supplies

WK-51-01: Wall mounting kit RK-4U: 4U-high 19" rack mounting kit

Package Checklist

- · EDR-G902 secure router
- RJ45 to DB9 console port cable
- Documentation and software CD
- Hardware installation guide (printed)
- · Warranty card

SFP-1G Series

1-port Gigabit Ethernet SFP modules



- > IEEE 802.3z compliant
- > Differential LVPECL inputs and outputs
- > TTL signal detect indicator
- > Hot pluggable LC duplex connector
- > Class 1 laser product, complies with EN 60825-1





: Specifications

Interface

Ethernet Ports: 1

Connectors: Duplex LC Connector or Simplex LC Connector (WDM-type only) Note: WDM-type SFP modules must be used in pairs (e.g., SFP-1GXXALC and SFP-1GXXBLC)

Note: When connecting long distance SFP (SFP-ZX, EZX or EZX-120), please ensure at least 5 dB attenuation between both ends. Without attenuation, excessive optical

Optical Fiber

	Gigabit Ethernet													
	SFP-SX	SFP-LSX	SFP-LX	SFP-LH	SFP-LHX	SFP-ZX	SFP-EZX	SFP-EZX-120	SFP-10A	SFP-10B	SFP-20A	SFP-20B	SFP-40A	SFP-40B
Wavelength	850 nm	1310 nm	1310 nm	1310 nm	1310 nm	1550 nm	1550 nm	1550 nm	TX 1310 nm, RX 1550 nm	TX 1550 nm, RX 1310 nm	TX 1310 nm, RX 1550 nm		TX 1310 nm, RX 1550 nm	TX 1550 nm, RX 1310 nm
Max. TX	-4 dBm	-1 dBm	-3 dBm	-2 dBm	1 dBm	5 dBm	5 dBm	3 dBm	-3 (-3 dBm		dBm	2 dBm	
Min. TX	-9.5 dBm	-9 dBm	-9.5 dBm	-8 dBm	-4 dBm	0 dBm	0 dBm	-2 dBm	-9 (dBm	-8 (dBm	-3 c	IBm
RX Sensitivity	-18 dBm	-19 dBm	-20 dBm	-23 dBm	-24 dBm	-24 dBm	-30 dBm	-33 dBm	-21	dBm	-23	dBm	-23	dBm
Link Budget	8.5 dB	10 dB	10.5 dB	15 dB	20 dB	24 dB	30 dB	31 dB	12	dB	15	dB	20	dB
Typical Distance	550 m ^a	2 km ^b	10 km ^C	30 km ^C	40 km ^C	80 km ^C	110 km ^C	120 km ^C	10 km ^C		20 km ^C		40 km ^c	
Saturation	0 dBm	-3 dBm	-3 dBm	-3 dBm	-3 dBm	-3 dBm	-3 dBm	-8 dBm	-1 (dBm	-1 (dBm	-1 c	lBm

- a. 50/125 $\mu m,\,400$ MHz * km or 62.5/125 $\mu m,\,500$ MHz * km @ 850 nm multi-mode fiber optic cable
- b. 62.5/125 μ m, 750 MHz * km @ 1310 nm multi-mode fiber optic cable
- c. $9/125 \mu m$ single-mode fiber optic cable

Note: The actual communication distance depends on many factors, including connector loss, cable deployment, and the age of the cabling system. We recommend doing a link budget analysis and reserving a 3 dB margin for such factors.

Environmental Limits

Operating Temperature:

Standard Models: 0 to 60°C (32 to 140°F) Wide Temp. Models: -40 to 85°C (-40 to 185°F) Storage Temperature: -40 to 85°C (-40 to 185°F) Ambient Relative Humidity: 5 to 95% (non-condensing)

Standards and Certifications

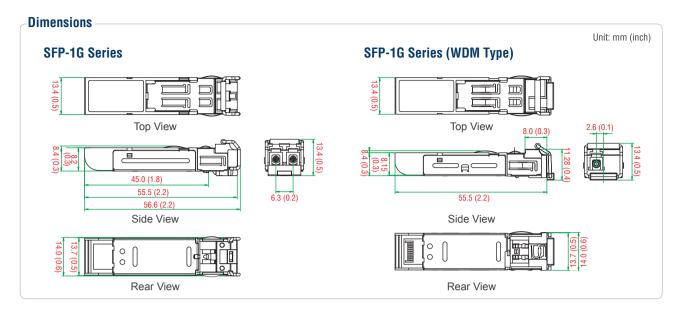
Safety: UL 60950-1, TÜV

Warranty

Warranty Period: 5 years

Details: See www.moxa.com/warranty

> www.moxa.com > info@moxa.com



Ordering Information

SFP Modules

Availab	le Models	Port Interface								
Standard Temperature (O to 60°C)	Wide Temperature (-40 to 85°C)	1000BaseSX, LC Connector, 0.5 km	1000BaseLSX, LC Connector, 2 km	1000BaseLX, LC Connector, 10 km	1000BaseLH, LC Connector, 30 km	1000BaseLHX, LC Connector, 40 km	1000BaseZX, LC Connector, 80 km	1000BaseEZX, LC Connector, 110 km	1000BaseEZX, LC Connector, 120 km	
SFP-1GSXLC	SFP-1GSXLC-T*	1	-	_	-	-	_	_	_	
SFP-1GLSXLC	SFP-1GLSXLC-T	-	1	-	-	-	-	-	-	
SFP-1GLXLC	SFP-1GLXLC-T	_	_	1	_	-	-	_	-	
SFP-1GLHLC	SFP-1GLHLC-T	-	-	-	1	-	-	-	-	
SFP-1GLHXLC	SFP-1GLHXLC-T	-	-	_	-	1	-	_	-	
SFP-1GZXLC	SFP-1GZXLC-T	-	-	-	-	-	1	-	-	
SFP-1GEZXLC	-	_	_	_	_	-	-	1	-	
SFP-1GEZXLC-120	-	-	-	-	-	-	-	-	1	

^{*} SFP-1GSXLC-T: -20 to 75°C operating temperature

WDM-type (BiDi) SFP Modules

Mr. () -											
Availab	e Models	Port Interface									
Standard Temperature	Wide Temperature		aseSFP, ctor, 10 km		aseSFP, ctor, 20 km	1000BaseSFP, LC Connector, 40 km					
(0 to 60°C)	(-40 to 85°C)	TX 1310 nm, RX 1550 nm	TX 1550 nm, RX 1310 nm	TX 1310 nm, RX 1550 nm	TX 1550 nm, RX 1310 nm	TX 1310 nm, RX 1550 nm	TX 1550 nm, RX 1310 nm				
SFP-1G10ALC	SFP-1G10ALC-T	1	-	-	-	-	-				
SFP-1G10BLC	SFP-1G10BLC-T	-	1	-	-	-	-				
SFP-1G20ALC	SFP-1G20ALC-T	-	-	1	-	-	-				
SFP-1G20BLC	SFP-1G20BLC-T	-	-	-	1	-	-				
SFP-1G40ALC	SFP-1G40ALC-T	-	-	-	-	1	-				
SFP-1G40BLC	SFP-1G40BLC-T	-	-	-	-	-	1				

Available Models

The SFP-1G series modules can be used with the following products:

ICS-G7826/G7828 series, ICS-G7526/G7528 series, IKS-G6524/G6824 series, IKS-6726/6728 series, EDS-611/619 series, EDS-G509 series, EDS-518A series, EDS-510A series, EDS-G308 series, EDS-P510 series, EDS-G205-4PoE series, IM-G7000-4GSFP, IM-2GSFP, PM-7200-2G/4G series, PT-G7509, EDR-G903/G902 series, IMC-101G series

Package Checklist -

- SFP-1G module
- · Warranty card



SFP-1FE Series

1-port fast Ethernet SFP modules



- > IEEE 802.3u compliant
- > Differential PECL inputs and outputs
- > TTL signal detect indicator
- > Hot pluggable LC duplex connector
- > Class 1 laser product; complies with EN 60825-1





: Specifications

Interface

Ethernet Ports: 1

Connectors: Duplex LC Connector

Optical Fiber

	Fast Ethernet					
	SFP-M	SFP-S	SFP-L			
Wavelength	1300 nm	1310 nm	1550 nm			
Max. TX	-18 dBm	0 dBm	0 dBm			
Min. TX	-8 dBm	-5 dBm	-5 dBm			
RX Sensitivity	-34 dBm	-34 dBm	-34 dBm			
Link Budget	26 dB	29 dB	29 dB			
Typical Distance	4 km ^a	40 km b	80 km ^b			
Saturation	0 dBm	-3 dBm	-3 dBm			

a. 50/125 µm or 62.5/125 µm, 800 MHz * km @ 1300 nm multi-mode fiber optic cable

Environmental Limits

Operating Temperature: -40 to 85°C (-40 to 185°F)
Storage Temperature: -40 to 85°C (-40 to 185°F)
Ambient Relative Humidity: 5 to 95% (non-condensing)

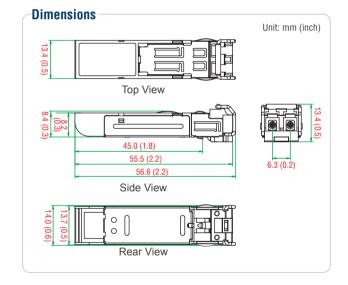
Standards and Certifications

Safety: UL 60950-1, TÜV

Warranty

Warranty Period: 5 years

Details: See www.moxa.com/warranty



: Ordering Information

Available Models	Port Interface						
Wide Temperature (-40 to 85°C)	100BaseFX, Multi-mode, LC Connector, 4 km	100BaseFX, Single-mode, LC Connector, 40 km	100BaseFX, Single-mode, LC Connector, 80 km				
SFP-1FEMLC-T	1	-	-				
SFP-1FESLC-T	-	1	-				
SFP-1FELLC-T	_	_	1				

Available Models

The SFP-1FE series modules can be used with the following products:

ICS-G7826/G7828 series, ICS-G7526/G7528 series, IKS-G6524/G6824 series, IKS-6726/6728 series, EDS-611/619 series, EDS-G509 series, EDS-G308-2SFP, EDS-P510 series, IM-G7000-4GSFP, PM-7200-8SFP, EDR-G903/G902 series, IM-6700-8SFP

Package Checklist

- SFP-1FE module
- · Warranty card

b. 9/125 µm single-mode fiber optic cable